

CHAIRMAN'S MESSAGE

Welcome to Acharya, a place where intellectual curiosity meets a vibrant, inclusive community. Here, you'll find a distinctive history rooted in open discourse, rigorous inquiry, and diverse perspectives. Whether you're joining us from India or abroad, we are committed to making your experience truly international and enriching.

As you step into this new chapter of your life, know that you are becoming part of a community dedicated to making a real difference. At Acharya, we believe in the power of education to transform individuals and, through them, communities and the world.

Acharya thrives on strong, meaningful relationships, and our faculty is deeply engaged in every aspect of campus life. We see our students as extraordinary individuals and are excited to support you, connect you with mentors, and help you navigate your goals and challenges.

Our mission is to continuously evolve to meet your needs and to support the long-term vision of Acharya. Every decision we make is driven by our commitment to excellence and innovation. To bridge the gap between academia and industry, we've forged collaborations with

leading companies, offering enrichment programs that keep you at the forefront of technological advancements. Acharya is now providing you laptops, to ensure you are equipped for practical learning at all times.

On behalf of the management, the faculty, and staff, it is my great pleasure to welcome you to the Acharya family. Seize the opportunities we offer to develop a unique set of skills and capabilities. Immerse yourself in this journey, and become an individual who contributes actively to the advancement of our community and the world.

We are thrilled to have you with us and look forward to witnessing your growth and success.

B Premnath ReddyFounder Chairman

Warm regards,



- 1. Car Parking
- 2. Administration Block
- 3. Two Wheeler Parking
- 4. Polytechnic Block, Civil & Biotech. Engg.
- 5. Main Auditorium
- 6. Admissions Block [CPRD]
- 7. Cafeteria OYA
- 8. Student Affairs
- 9. Cafeteria Fusion Feast
- 10. Comp. Sci & Info. Sci. Engg.
- 11. Institute of Graduate Studies [AIGS]
- 12. School of Design [ASD]
- 13. Mech., Al&ML & AE Engg.
- 14. School of Architecture [ASA]
- 15. Maintenance Dept.
- 16. Food court
- 17. ECE, EEE, MT Engg. & MBA
- 18. Central Library
- 19. Cafeteria Nescafe
- 20. Mini Football Court
- 21. Basketball Court
- 22. Gymnasium
- 23. Swimming pool
- 24. 10k Seater Stadium
- 25. Clock Tower
- 26. Allied Head Sci. Dept [AHS]

- 27. Pharmacy Dept.
- 28. Cafeterias- L7H Cafeteria
- 29. College of Nursing
- 30. School of Nursing
- 31. Optometry Clinic
- 32. Hostels Boys & Girls
- 33. Institute of Physiotherapy
- 34. Post office
- 35. Physiotherapy Clinic
- 36. Water Treatment Plant
- 37. Lake (Rain Water Harvest)
- 38. Green Forest

120 Acres State-of-the-Art Campus



Scan for location



www.acharya.ac.in



+91 74066 44449

WELCOME TO ACHARYA POLYTECHNIC!

We are thrilled to have you join our prestigious institution as you embark on an exciting journey of academic and person-al growth. This Pre-Arrival Guide has been carefully crafted to provide you with essential information and resources that will help you navigate your early days at Acharya Polytechnic with confidence and ease.

This guide offers valuable insights to acquaint you with a diverse array of opportunities available. At Acharya, we provide sports facilities, promote Institute-Industry interaction, and emphasize networking with alumni to facilitate your seamless transition into campus life.

Emphasizing yoga and time management, we aim to empower you to maintain a healthy work-life balance for your overall well-being. Your assigned proctor will serve as your point of contact for queries and support.

Additionally, information on hostel facilities, campus protocols, and emergency contacts is provided in this guide for your convenience and safety.





ORIGINAL DOCUMENTS TO BE SUBMITTED IN PERSON

- Original Marks Card / Certificate of Grade X, XII or its equivalent (O-level / A-level for International students)
- (A duly attested English translation is needed if your Marks Card / Certificates are not in English)
- Transfer Certificate or School Leaving Certificate
- Student Character / Conduct Certificate
- Migration Certificate (Non-Karnataka Students & CBSE Students)
- Aadhaar Card (Indian students)
- Income & Caste Certificate (Indian students)
- 15 colour passport size photographs, with recent date to be mentioned. (Size: 5x5cm or 3.5x4.5cm or 3.5x3.5cm)

Additionally, **International students** must submit the following:

- Letter of Sponsorship (for sponsored students)
- Bank Statement / Financial Guarantee
- Travel Insurance (from the country of origin)
- Passport copy-first and last page and Visa copy (with immigration stamped date page)
- Note:

All Documents to be Carried in Originals & 3 Set of Xerox

ORIENTATION PROGRAM

Please prioritize the Orientation Program; it's crucial for your success over the next three years. This induction offers essential insights, resources, and guidance to help you maximize your experience at Acharya Polytechnic.

PRE-ASSESSMENT

On the second day of the Orientation Program, a Pre-Assessment test will be conducted. This guide includes bridge course study materials to help you prepare. The Orientation Program will deliver the bridge course curriculum across various disciplines. After completing the bridge course, a Post-Assessment test will be held to evaluate students' abilities and offer suggestions for improvement.

ORIENTATION PROGRAM — EVENT DETAILS

Day	First Half (10am - 12pm)	Second Half (1pm - 3pm)	
11th Jul	Orientation Program		
12th Jul	Pre-Assessment Test	Curriculum Related Talk	
15th Jul	Out Bound Training & Life Skills (Batch Wise)		
16th Jul			
17th Jul			
18th Jul			
19th Jul			
22nd Jul	Bridge Course - Mathematics, Science & English (Batch Wise)		
23rd Jul			
24th Jul			
25th Jul			
26th Jul	Post Assessment	Training & Placements	
29th Jul	NSS	Library Information	
30th Jul	Motivational Talk	Basic Electrical Safety	
31st Jul	Yoga	NCC	

BRIDGE COURSE – A stepping stone to your academic journey

- Annually, a bridge course is conducted for newly admitted students before the first semester begins.
- Our Bridge course aims to facilitate a smooth transition into college life, providing a solid foundation for gcademic success.
- The primary objective is to bridge the gap between 10th grade/SSLC subjects and those they will encounter in their diploma studies.
- The syllabus is designed to provide fundamental knowledge of the subjects they will study throughout their graduation program.

OBJECTIVE

Courses are designed to boast the confidence of students and lay foundational skills and knowledge necessary for success in their chosen academic paths.

METHODOLOGY

Pre-Assessment test will be conducted on second day of the Orientation Program. The below mentioned study materials can be referred for attempting pre assessment test. During the Orientation Program, the bridge course curriculum is delivered to the students in various disciplines. A post bridge course test is conducted after the completions of bridge course syllabus to assess the ability of student's suggestions and provide improvisation.









STUDY MATERIAL - MATHEMATICS

QUADRATIC EQUATIONS

Videos: https://youtu.be/8kV9eaXCiNQ?si=t4FCWlofF5IX2o9D

Study Material: https://drive.google.com/file/d/1MaHtg7DNp7N8f1c-Vyoo1x1QbJcjzeg7/view?usp=drive link

ARITHMETIC PROGRESSION

Videos: https://youtu.be/dRI3EfXI-DI?si=9awzpSZLoovTdNSg

Study Material: https://drive.google.com/file/d/1Ek0vcCDkR4tHAh8OmxMY5yhhBf21JD-1/view?usp=drive link

AREA OF TRIANGLE

Videos: https://youtu.be/dRI3EfXI-DI?si=9awzpSZLoovTdNSg

Study Material: https://drive.google.com/file/d/1bJ gi WEoWImYgZSUR52r8LxdlXqoA W/view?usp=drive link

TRIGONOMETRY

Videos: https://www.youtube.com/watch?v=Tw0t2Y4tT-k

Study Material: https://drive.google.com/file/d/1NQwyXQsPRrtK 0FwTKaNDnt8nkrf0nlH/view?usp=drive link

MATRICES AND DETERMINANTS

Videos: https://www.youtube.com/watch?v=3ROzG6n4yMc

Study Material: https://drive.google.com/file/d/1DPXy6sdbmc4IMYa-E9iuEDQPdA3fVXU4/view?usp=drive link

PROBABILITY

Videos: https://youtu.be/IZSL7Tm5ViA?si=t1cjpaC3fl6 y1bn

Study Material: https://drive.google.com/file/d/1XBSyB-TQIPGV5d za5QNiPcbyoUsxXVc/view?usp=drive link

STUDY MATERIAL - SCIENCE

OUR ENVIRONMENT

Videos: https://youtu.be/fKZDHRTbu8Q?si=LPYBsgMU2GKibga6

Study Material: https://drive.google.com/file/d/1TCRFia8nuehP gkV34 A7J7ERWpEYZdj/view?usp=drive link

ELECTRICITY

Videos: https://youtu.be/NOR9D7Pkrcc?si=sTi8mDJtHyx-2CrM

Study Material: https://drive.google.com/file/d/13k3GizvOTCGP61WDVhJ9xXyLD7t79uqQ/view?usp=drive link

SEMICONDUCTOR ELECTRONICS

Videos: https://youtu.be/n2S7kN12RDQ?feature=shared&t=41

https://youtu.be/btOIDQeMrMg?feature=shared&t=47

https://youtu.be/DDalmLJr2 c?feature=shared

https://youtu.be/C6Ctnl5RYD0?feature=shared

Study Material: https://drive.google.com/file/d/1rhz55vHo2IVpol-kamQsfKNI6RIXNncP/view?usp=drive link

CHEMICAL REACTIONS AND EQUATIONS

Videos: https://youtu.be/AEyJ0MpddzQ?si=3dMb4uqGQ8U7lq29

Study Material: https://drive.google.com/file/d/1x dsvsHaAhM5oFYwG17quuebKhd-VICO/view?usp=drive link

RAY OPTICS AND OPTICAL INSTRUMENTS

Refraction: https://youtu.be/DQh9NpOPdwk?feature=shared

Total Internal Reflection and critical angle: https://youtu.be/T-iy29oEmSl?feature=shared

Study Material: https://drive.google.com/file/d/17Mkotv 7IBsUoBOJm2BfttU6B46hw92a/view

STUDY MATERIAL - ENGLISH

PARTS OF SPEECH

videos: https://youtu.be/vHoTJuf4aqA?si=B5pG0JaDoPa-Tbli

PHONETICS

vedios: https://youtu.be/QxQUapA-2w4?feature=shared https://youtu.be/ZYklTlqfZ6c?feature=shared

https://youtu.be/ugppjNn8uIE?feature=shared https://youtu.be/jrwgIP9EQOU?feature=shared

BASIC GRAMMAR AND VOCABULARY vedio:

videos: https://youtu.be/chjmnCSPnbw?feature=shared
 https://youtu.be/YrrvjQGkgNw?feature=shared
 https://youtu.be/MwQdQI7valM?feature=shared

https://youtu.be/SceDmiBEESI?feature=shared https://youtu.be/RPqxNqO8u-A?feature=shared https://youtu.be/Ljjiw9mC_Cg?feature=shared

ORAL PRESENTATION

videos: https://youtu.be/Q074YSGwRTM?feature=shared
 https://youtu.be/pojovCe-nkE?feature=shared
 https://youtu.be/Ns_z4wEtdRM?feature=shared

https://youtu.be/LrjlW00kkws?feature=shared https://youtu.be/Bu3gpNNTNTs?feature=shared

Study material: https://drive.google.com/file/d/1TCRFia8nuehP_gkV34_A7J7ERWpEYZdj/view?usp=drive_link



IMPORTANT DATES Hostel Last Date Last Date To Hostel Last Date Allotment Class To Pay First To Submit Pre Book **Allotment** End Year / Sem Fee Commencement Orginal Start Date Hostel Date Without Penalty Documents 9th Jul As per the 9th Jul 11th Jul 9th Jul 17thJul offer letter 2024 2024 2024 2024 2024

International students to report two days in advance to the class commencement dates

ANTI — RAGGING COMMITTEE

The Acharya campus maintains a zero-tolerance policy towards ragging, ensuring a safe and nurturing environment free from any instances of such behaviour. To uphold this commitment, it has established an Anti-Ragging Committee tasked with monitoring and preventing any instances of ragging within the campus premises. To report any instances of ragging, please call

Anti Ragging Hotline: +91 9945 72 7317

AMENITIES

Acharya campus boasts a wide range of clubs and top-notch amenities to enrich student life. From arts and sports to technology and cultural activities, our clubs offer numerous opportunities for personal growth. The campus features state-of-the-art sports facilities, well-stocked libraries, modern cafeterias, and comfortable study spaces, ensuring a dynamic and supportive

environment for all students.

10+ ENGAGING CLUBS

- Art
- Music
- Literature
- Film Forum
- Moto Sport
- Photography
- Nature Watch
- Dance & Drama





ACHARYA STUDENT ERP

User Name: AUID (Acharya Unique Identification)

Password: 123456

Use this platform to stay updated on timetables, attendance, assessments, and fee payments.

The portal is your single access point for tracking growth at Acharya, available to every parent.

For technical issues with the portal before joining, contact the ERP Helpline: +91 63648 83311 (WhatsApp only)

After classes begin, students can contact their proctor for assistance through their Acharya Email and Acharya ERP









ACHARYA LIVE

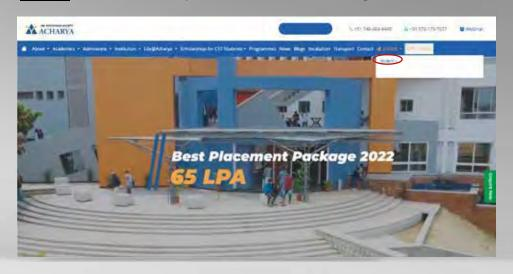
Acharya Live is the LMS platform on which online classes are to be conducted for the students. This in-house developed application has been tailormade to meet your academic needs.

The portal also hosts lesson notes, recorded session from teachers. This enables the student to login & access related information.

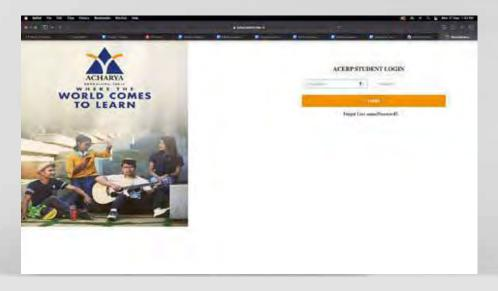




STEP: 1 Visit www.acharya.ac.in & select student login



User Name : AUID Password : 123456






You will now be able to access payment invoice and the button to initiate payment

STEP: 4 You will now be able to access the Accounts Tab

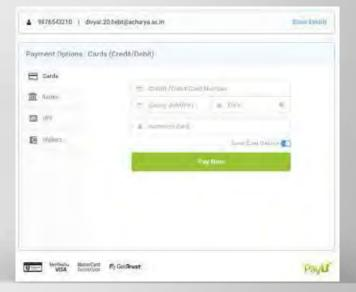






You will now be able to access payment invoice and the button to initiate payment

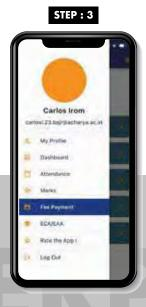
Upon reaching the Payment Gateway, you may choose the mode of payment and initiate payment

















SETTING UP MAIL ID

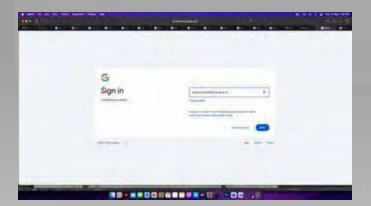
Open any browser

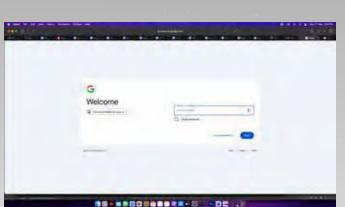
Login with your student email-id (mentioned in your provisional admissions letter) Follow on screen instructions

1st time – always use a PC / Desktop (avoid mobile)

Both http://m.acharya.ac.in and http://gmail.com can be used to login









STEP:1

Enter your email-id newstudent@acharya.ac.in
Click Next

STEP: 2

Enter your default password
(as in provisional admission letter)
This is case sensitive
Click Next

STEP:3

Read & Accept Acharya - Terms of Service

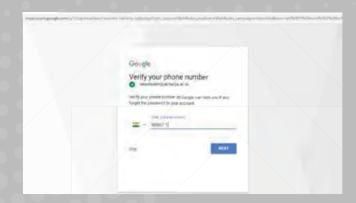
STEP:4

Enter your mobile number and a secondary email. (For recovery in case you forget the credentials)



STEP:5

Enter OTP it to complete phone registration



STEP: 6

Email activation successful



STEP: 7

Inbox image & Acharya logo would be visible on top right. Note that this will be the only source of communication with the institute



STEP:8

Warning! This happens if you try to configure email before logging through desktop. Connect with your proctor to resolve



STEP: 9

After your 1st login on a browser (PC / Laptop), you can configure in your android devices



COMMITTEE COORDINATORS

ACADEMIC COORDINATOR

Prof. Shwetha.L shwethal@acharya.ac.in

EXAMINATION COORDINATOR

Prof. Shreedhar Murthy H R shreedharmurthy@acharya.ac.in

TRAINING AND PLACEMENT OFFICER

Prof. Usha Om Devije applacements@acharya.ac.in

CHIEF PROCTOR

Prof. Ramesh T M ramesh.t.m@acharya.ac.in





Hostel Fees AY'







DOMESTIC

INTERNATIONA

Sharing Basis	Costings in Rupees per Annum		Inclusions
Quadruple	CAT A Rs.95,000	CAT B	
Triple	Rs.1,35,000	Rs.1,25,000	Food , Complimentary Laundry, Attached Bath, House-keeping,Curtains, Study Table & Chair
Twin	Rs.2,25,000		
Single	Rs.3,00,000		

Sharing Basis	Costings in USD		Inclusions
Triale	CAT A	CAT B	
Triple	1900	1850	Food , Complimentary
Costings in USD		•	Laundry, Attached Bath, House-keeping,Curtains,
Single	3800		Study Table & Chair
Twin	2350		
Twin with Kitchenette (refridgerator, Induction stove, Microvave, Water purifier	itchenette efridgerator, INR 1,90,000 nduction stove, licrovave,		Attached Bath, House-keeping, Curtains, Study Table & Chair

SEPARATE HOSTELS FOR BOYS & GIRLS

24x7 Equipped wirn wi-ri,
Housekeeping,
Maintenance & Security Equipped with Wi-Fi,

PRE BOOKING PROCESS

• Contact at +91 76187 75959 or email hostelmanager@acharya.ac.in to submit your request

MORE INFO

Ms. Manju Verma Ph no: +91 76187 35959 Mr. Mahesh

Ph no: +91 76187 45959

MEDICAL FACILITIES NEAR THE CAMPUS

1. ACHARYA PHYSIOTHERAPY CLINIC & ACHARYA OPTOMETRY CLINIC

Address: On campus

2. NRR HOSPITAL

Jalahalli West, Bengaluru Phone: 080 2837 4116

Click to locate

3. SAPTHAGIRI HOSPITAL

Chikkabanavara, Bengaluru Phone: 080 2839 3392

Click to locate

4. PRAKRIYA HOSPITALS

Nagasandra, Bengaluru Phone:+91 95137 33334

Click to locate

5. PEOPLE TREE HOSPITALS

Yeswanthpur, Bengaluru Phone: +91 99000 91881

Click to locate



AIRPORT PICKUP FOR INTERNATIONAL STUDENTS

Airport pickup is available for first-time students. To use this service, email the following details to international@acharya.ac.in at least one week before departure:

Name
Country of Origin
Course Joined
Date of Arrival at Bangalore Airport
Flight Name and Number
ETA in Bangalore

Include a copy of your itinerary. Our representative will be at the airport with an Acharya placard. For assistance, contact +91 97317 79233.

Note: Requests must be received at least one week before departure. Students should arrive two days before classes commencement.



HOW TO REACH ACHARYA?

FOR ACHARYA LOCATION



By Air

Kempegowda International Airport, Bengaluru

- About 35 kms
- Cab Service Yes
- Bus Service Alight at Mekhri Circle, Board 253C/ 250J/250w & alight at Chikbanavara Terminal, Board 250Za to Acharya Campus.

- By Rail

Yeshwantpur Junction About 10 kms

- Cab Service Yes
- Bus Service Yes
- Metro Service Board from Yeswanthpur & alight at Nagasandra Metro Station

Cantonment Station About 18 kms

- Cab Service Yes
- Bus Service Board 253C / 250J / 250W & alight at Chikbanavara Terminal Board 250Za to Campus.

KSR Bengaluru City Station About 20 kms

- Cab Service Yes
- Bus Service Platform No. 23. To Campus: 250Za / 250Y / 250Z
- Metro Service Board from Majestic & alight at Nagasandra Metro Station

- By Bus

City Bus Stand (Majestic)

- Cab Service Yes
- Bus Service Platform No. 23. To Campus: 250Za / 250Y / 250Z
- Metro Service Board from Majestic & alight at Nagasandra Metro Station

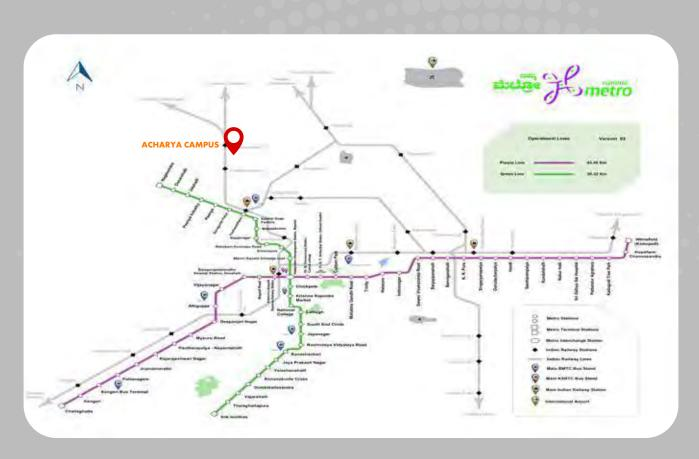
Kalasipalayam (Pvt. Bus Stand)

- Cab Service Yes
- Bus Service Yes
- Metro Service Board from KR Market & alight at Nagasandra Metro Station

Metro Stations Near by

- Nagasandra
- Dasarahalli

Bangalore city is well-connected by metro rail. Refer to the route map below



Bengalwu

S N N

ABOUT BENGALURU

Bengaluru, the capital of Karnataka, is a bustling IT hub known as the Silicon Valley of India, located on the Deccan Plateau. The city's name, derived from "Bengalooru" in Kannada, means "the town of boiled beans," given by King Veera Bhalla II of the Hoysala dynasty in 1120. Kempe Gowda laid the city's foundation. Kannada is the local language, and Kannada Rajyotsava, marking Karnataka's formation on November 1, 1956, is a widely celebrated public holiday.

Bengaluru beautifully balances its rich heritage with modernity, featuring gardens, Tipu Sultan's summer palace, and a vibrant pub culture. The city is well-connected with domestic and international airports

CLIMATE

Situated at 920m (3021 ft) above sea level, Bengaluru enjoys a moderate, pleasant climate year-round. Summer temperatures peak at 34°C and winter lows reach 15°C. The city benefits from both southwest and northeast monsoons.



LANDMARK PLACES TO SEE IN BENGALURU

Bangalore Palace

Resembling England's Windsor Castle, this majestic palace is a scenic tourist hotspot set amidst lush greenery.

Lal Bagh

Spread over 240 acres, this famous botanical garden was built in the 18th century by Hyder Ali and Tipu Sultan. It houses rare flora and fauna, a lake, and a glasshouse.

Vidhan Soudha

An imposing 46-meter-tall building with Dravidian architecture, comprising 300 rooms and 22 government departments. It is one of the largest legislative buildings in India.

Attara Kacheri (High Court)

This elegant two-story building, meaning "eighteen offices," faces Vidhan Soudha. Nearby attractions include Cubbon Park, Vishveshwaraya Museum of Science and Technology, and Venkatappa Art Gallery.

Cubbon Park

Covering 300 acres, this park showcases over 6,000 species of trees and plants, famous statues, and well-planned avenues. It's a haven for nature lovers and those interested in the park's landscaping and architecture.

Bannerghatta National Park

Located in the valley of Champakadhama hills, this park is a natural zoological reserve that includes a zoo, safari, butterfly park, and rescue center. It promotes wildlife conservation and responsible tourism, providing animals with a harmonious natural, habitat



St. Mark's Cathedral

Founded in 1808 and consecrated in 1816, St. Mark's Cathedral on M.G. Road features colonial architecture with a beautiful dome, Roman arches, delicate woodwork, carvings, and stained glass. Modeled after St. Paul's Cathedral, it is a historic gem.

Bull Temple

Dodda Basavana Gudi, devoted to Nandi Bull, was built in the 16th century in Dravidian style. It houses one of the largest Nandi idols, standing 15 feet tall and 20 feet long. The temple was built to appease a bull that destroyed crops, leading to the annual Groundnut Fair (Kadalekai Parase).

Dodda Ganesha Temple

Located next to Bull Temple, this temple features an 18-foot tall and 16-foot wide Ganesha idol. Known for its "Benne Alankara," where the idol is coated with over 100 kg of butter, it attracts many devotees from across Bengaluru.

ISKCON Sri Radha Krishnachandra Temple

Located in Bengaluru, this temple houses idols of Radha and Krishna and is one of the largest ISKCON temples worldwide. Inaugurated in 1997, it promotes Vedic culture and spiritual learning, attracting visitors globally for a peaceful experience.

Jawaharlal Nehru Planetarium

The Jawaharlal Nehru Planetarium, managed by the Bengaluru Association for Science Education (BASE), features a 15-meter dome with a seating capacity of 210. It offers a unique experience with 200 projectors simulating the night sky. The centre focuses on quality science education and nurturing creative talents for research and teaching careers.

National Gallery of Modern Art

Housed in the grand Manikyavelu Mansion on Palace Road, the National Gallery of Modern Art showcases 150 years of Indian art, starting from 1857. This modern museum features a refurbished auditorium, open-air theatre, library, cafeteria, museum shop, and art storage, making it a cultural treasure in Bengaluru.



Bengaluru, the capital of Karnataka, is a vibrant IT hub known as the Silicon Valley of India, located on the Deccan Plateau. Kannada is the local language, with Hindi and English commonly spoken. Useful Kannada words are enlisted below.

KANNADA GUIDE				
What do I want to say?	How do I say it in Kannada?			
	Naanu			
Не	Avanu			
She	Avalu			
lt .	Adu			
This	ldu			
That	Adu			
My name is Divya	Nanna Hesaru Divya			
Hello	Namaskaara			
Thank you	Dhanyavaadagalu			
Thank you very much	Thumba Dhanyavaadagalu			
Goodbye	Hogi Baruthene			
How are you?	Neevu Hegidheera?			
Very well, thank you	Chennagidhene, Dhanyavaadagalu			
Welcome	Susvaagatha			
I love Bengaluru	Naanu Bengalurannu Preethisuthene			
Bengaluru is beautiful	Bengaluru Sundaravaagidhe			
Good morning	Shubhodaya			
Good night	Shubharaatri			
What is your name?	Nimma Hesarenu?			
How do I go there?	Allige Naanu Hege Hoguvudu?			
How much is this?	ldhu Yeshtu?			

IMMEDIATE ASSISTANCE CONTACT

ADMISSION HELP DESK

Domestic:+91 74066 44449 admissions@acharya.ac.in International:+91 97317 79233 international@acharya.ac.in Extension Number: 2222

HOSTEL HELP DESK

+91 76187 75959 hostelmanager@acharya.ac.in

STUDENT AFFAIRS

+91 94498 90035 culturals@acharya.ac.in

TRANSPORT DEPARTMENT

Extension Number: 1025

SPORTS

+91 81510 53317

GYMNASIUM

+91 96062 01347

INCUBATION

Extension Number: 1031 incubation@acharya.ac.in

COLLABORATION

Extension Number: 2197

Email: collaborations@acharya.ac.in

IT HELP DESK

Extension Number: 2115/2122

TRAINING

Extension Number: 2410 training@acharya.ac.in

PLACEMENT

Extension Number: 2239 / 2243 placements@acharya.ac.in

RESEARCH

research@acharya.ac.in

CHIEF PROCTOR

ramesh.t.m@acharya.ac.in

ALUMNI ASSOCIATION

Extension Number: 1002 alumni@acharya.ac.in

MEDICAL FACILITY

Ms. Shahida Bano: +91 88250 49778

ERP HELPLINE NUMBER

+91 63648 83311 (whatsapp only) erphelpdesk@acharya.ac.in

PHYSIOTHERAPY CLINIC OPTOMETRY CLINIC

Extension Number: 2547

PSYCOLOGIST

+91 81230 84790 studentcounsellor@acharya.ac.in



