

WHERE THE WORLD COMES TO LEARN

PRE-ARRIVAL GUIDE

ACHARYA'S NR INSTITUTE OF PHYSIOTHERAPY 2024 - 25

CHAIRMAN'S MESSAGE

Welcome to Acharya, a place where intellectual curiosity meets a vibrant, inclusive community. Here, you'll find a distinctive history rooted in open discourse, rigorous inquiry, and diverse perspectives. Whether you're joining us from India or abroad, we are committed to making your experience truly international and enriching.

As you step into this new chapter of your life, know that you are becoming part of a community dedicated to making a real difference. At Acharya, we believe in the power of education to transform individuals and, through them, communities and the world.

Acharya thrives on strong, meaningful relationships, and our faculty is deeply engaged in every aspect of campus life. We see our students as extraordinary individuals and are excited to support you, connect you with mentors, and help you navigate your goals and challenges.

Our mission is to continuously evolve to meet your needs and to support the long-term vision of Acharya. Every decision we make is driven by our commitment to excellence and innovation. To bridge the gap between academia and industry, we've forged collaborations with leading companies, offering enrichment programs that keep you at the forefront of technological advancements. Acharya is now providing you laptops, to ensure you are equipped for practical learning at all times.

> On behalf of the management, the faculty, and staff, it is my great pleasure to welcome you to the Acharya family. Seize the opportunities we offer to develop a unique set of skills and capabilities. Immerse yourself in this journey, and become an individual who contributes actively to the advancement of our community and the world.

> > We are thrilled to have you with us and look forward to witnessing your growth and success.

> > > Warm regards,

B Premnath Reddy Founder Chairman



- 1. Car Parking
- 2. Administration Block
- 3. Two Wheeler Parking
- 4. Polytechnic Block, Civil & Biotech. Engg.
- 5. Main Auditorium
- 6. Admissions Block [CPRD]
- 7. Cafeteria OYA
- 8. Student Affairs
- 9. Cafeteria Fusion Feast
- 10. Comp. Sci & Info. Sci. Engg.
- 11. Institute of Graduate Studies [AIGS]
- 12. School of Design [ASD]
- 13. Mech., Al&ML & AE Engg.
- 14. School of Architecture [ASA]
- 15. Maintenance Dept.
- 16. Food court
- 17. ECE, EEE, MT Engg. & MBA
- 18. Central Library
- 19. Cafeteria Nescafe
- 20. Mini Football Court
- 21. Basketball Court
- 22. Gymnasium
- 23. Swimming pool
- 24. 10k Seater Stadium
- 25. Clock Tower
- 26. Allied Head Sci. Dept [AHS]

- 27. Pharmacy Dept.
- 28. Cafeterias- L7H Cafeteria
- 29. College of Nursing
- 30. School of Nursing
- 31. Optometry Clinic
- 32. Hostels Boys & Girls
- 33. Institute of Physiotherapy
- 34. Post office
- 35. Physiotherapy Clinic
- 36. Water Treatment Plant
- 37. Lake (Rain Water Harvest)
- 38. Green Forest





Scan for location www.acharya.ac.in +91 74066 44449

WELCOME TO ACHARYA'S NR INSTITUTE OF PHYSIOTHERAPY!

We are thrilled to have you join our prestigious institution as you embark on an exciting journey of academic and personal growth. This Pre-Arrival Guide has been carefully crafted to provide you with essential information and resources that will help you navigate your early days at Acharya's NR Institute of Physiotherapy with confidence and ease.

This guide offers valuable insights to acquaint you with a diverse array of opportunities available. At Acharya, we provide sports facilities, promote Institute-Industry interaction, and emphasize networking with alumni to facilitate your seamless transition into campus life.

Emphasizing yoga and time management, we aim to empower you to maintain a healthy work-life balance for your overall well-being. Your assigned proctor will serve as your point of contact for queries and support.

Additionally, information on hostel facilities, campus protocols, and emergency contacts is provided in this guide for your convenienece and safety.

ORIGINAL DOCUMENTS TO BE SUBMITTED IN PERSON

- Original Marks Card / Certificate of Grade X, XII or its equivalent (O-level / A-level for International students)
- (A duly attested English translation is needed if your Marks Card / Certificates are not in English)
- Transfer Certificate or School Leaving Certificate
- Student Character / Conduct Certificate
- Migration Certificate (Non-Karnataka Students & CBSE Students)
- Aadhaar Card (Indian students)
- Income & Caste Certificate (Indian students)
- 15 colour passport size photographs, with recent date to be mentioned. (Size: 5x5cm or 3.5x4.5cm or 3.5x3.5cm)

Additionally, International students must submit the following:

- Letter of Sponsorship (for sponsored students)
- Bank Statement / Financial Guarantee
- Travel Insurance (from the country of origin)
- Passport copy-first and last page and Visa copy (with immigration stamped date page)

Note:

All Documents to be Carried in Originals & 3 Set of Xerox

ORIENTATION PROGRAM

Please prioritize the Orientation Program; it's crucial for your success over the next four years. This induction offers essential insights, resources, and guidance to help you maximize your experience at Acharya's NR Institute of Physiotherapy.

PRE-ASSESSMENT

On the second day of the Orientation Program, a Pre-Assessment test will be conducted. The Orientation Program will deliver the bridge course curriculum across various disciplines. After completing the bridge course, a Post-As-sessment test will be held to evaluate students' abilities and offer suggestions for improvement.

BRIDGE COURSE - A stepping stone to your academic journey.

- Annually, a bridge course is conducted for newly admitted students before the first semester begins.
- Our Bridge course aims to facilitate a smooth transition into college life, providing a solid foundation for academic success.
- The primary objective is to bridge the gap between 12th-grade subjects and those they will encounter in their graduation studies.
- The syllabus is designed to provide fundamental knowledge of the subjects they will study throughout their graduation program.

OBJECTIVE

• Courses are designed to boast the confidence of students and lay foundational skills and knowledge necessary for success in their chosen academic paths.

METHODOLOGY

Pre-Assessment test will be conducted on second day of the Orientation Program. During the Orientation Program, the bridge course curriculum is delivered to the students in various disciplines. A post bridge course test is conducted after the completions of bridge course syllabus to assess the ability of student's suggestions and provide improvisation.



		IMPORTAN	T DATES		
Class Commencement	Last Date To Submit Orginal Documents	Last Date To Pay First Year /Sem Fee Without Penalty	Last Date To Pre Book Hostel	Hostel Allotment Start Date	Hostel Allotment End Date
19 ^њ Sep 2024	17 ^њ Sep 2024	As per the offer letter	25 th Jul 2024	17 th Sep 2024	25 th Sep 2024

International students to report two days in advance to the class commencement dates

ANTI — RAGGING COMMITTEE

The Acharya campus maintains a zero-tolerance policy towards ragging, ensuring a safe and nurturing environment free from any instances of such behaviour. To uphold this commitment, it has established an Anti-Ragging Committee tasked with monitoring and preventing any instances of ragging within the campus premises. To report any instances of ragging, please call

Anti Ragging Hotline : +91 9945 72 7317

AMENITIES

Acharya campus boasts a wide range of clubs and top-notch amenities to enrich student life. From arts and sports to technology and cultural activities, our clubs offer numerous opportunities for personal growth. The campus features state-of-the-art sports facilities, well-stocked libraries, modern cafeterias, and comfortable study spaces, ensuring a dynamic and supportive environment for all students.

10+ ENGAGING CLUBS

- Art
- Music
- Literature
- Film Forum
- Moto Sport
- Photography
- Nature Watch
- Dance & Drama



ACHARYA STUDENT ERP

User Name : AUID (Acharya Unique Identification)

Password : 123456

Use this platform to stay updated on timetables, attendance, assessments, and fee payments.

The portal is your single access point for tracking growth at Acharya, available to every parent.

For technical issues with the portal before joining, contact the ERP Helpline: +91 63648 83311 (WhatsApp only)

After classes begin, students can contact their proctor for assistance through their Acharya Email and Acharya ERP







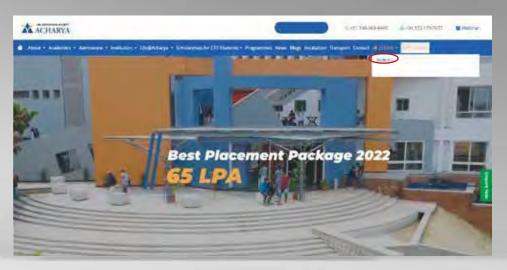
ACHARYA LIVE

Acharya Live is the LMS platform on which online classes are to be conducted for the students. This in-house developed application has been tailormade to meet your academic needs.

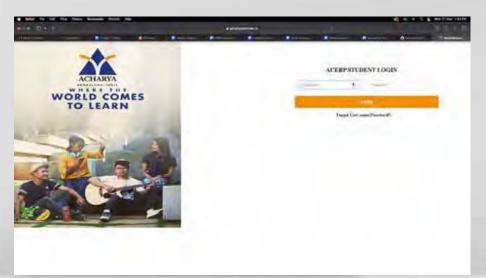
The portal also hosts lesson notes, recorded session from teachers. This enables the student to login & access related information.



STEP:1 Visit www.acharya.ac.in & select student login









STEP: 3 You will now be able to access payment invoice and the button to initiate payment

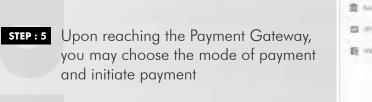
STEP: 4 You will now be able to access the Accounts Tab





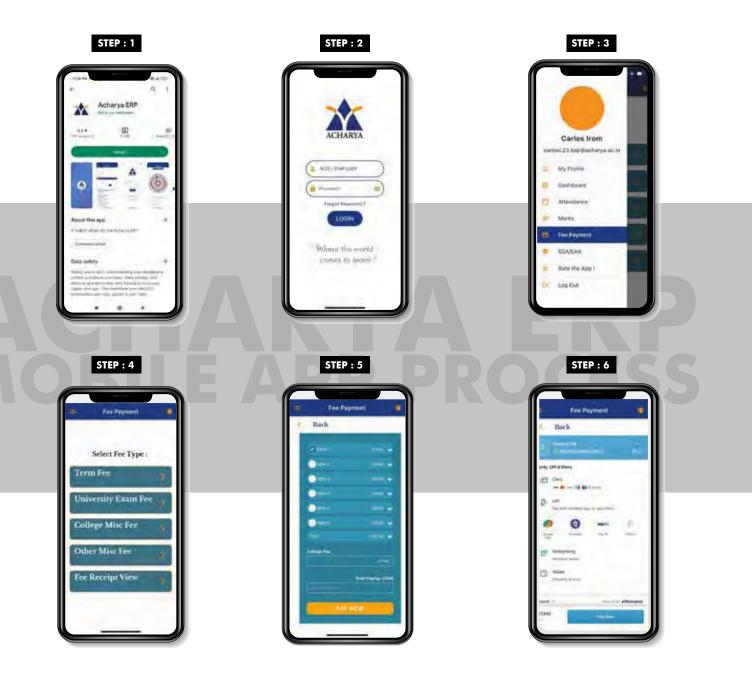


STEP : 5 You will now be able to access payment invoice and the button to initiate payment



Conte Conte Content/Dana Conte Number Content/Dana Conte Number Content/Dana Conte Number Content Content Content Content Content C	Payment Options . Caude	s (Credž/Debit)
	Certe	
🖬 vers 🗿 vers 🗱 Weess Loss Cost Ontion 📢	I Later	
🕼 Wellers - Loos Cost Oncion 🥑	a	
+ad Birts	题 Wilkes	
		Fair Break



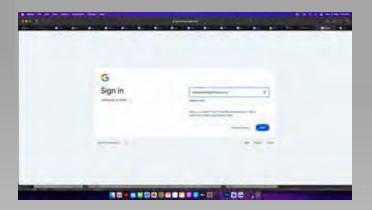


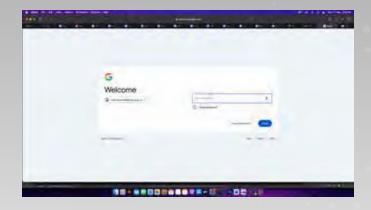
SETTING UP MAIL ID

Open any browser Login with your student email-id (mentioned in your provisional admissions letter) Follow on screen instructions 1st time – always use a PC / Desktop (avoid mobile)

Both http://m.acharya.ac.in and http://gmail.com can be used to login









STEP:1

Enter your email-id **newstudent@acharya.ac.in** Click Next

STEP:2

Enter your default password (as in provisional admission letter). This is case sensitive. Click Next

STEP:3

Read & Accept Acharya - Terms of Service

STEP:4

Enter your mobile number and a secondary email. (For recovery in case you forget the credentials).

STEP:6

Email activation successful.



STEP:5

Enter OTP it to complete phone registration.

Comigle Verify your phone number of the second seco	



Inbox image & Acharya logo would be visible on top right. Note that this will be the only source of communication with the institute.

House and a second seco					1.1	6.0
+ 17 +	and design				Acres 1	* .
= M Ginal	A heating				4A	0
+	10- m					
	-					٠
	Contraction inter-	Z Sectores		Martin Second		0
8 m	🗆 🍲 Geogle :	Decemponent Income and Annual An	1-		-	8
Ret	dr Gmail Team	Tips for some your loss ensure and and a	and the second second	and the second	4.16.40	
	Head Team	the the adford limit age front in official limit Regard Johnson Human In Design	if app The ber	et features of Achar	1.11.44	
4.4						

STEP:8

Warning! This happens if you try to configure email before logging through desktop. Connect with your proctor to resolve.



STEP:9

After your 1st login on a browser (PC / Laptop), you can configure in your android devices:

- I need to add my G hide annext to my Android
Instructions will vary algebra alignmenting an which phone or tablet you own.
Top Settings - Accounts - Add account: Z. Choose Google as your account type
3. Enter your Google enteril address and click Next.
If you're eithing your D follw endd, ami'r your foll enwil address, including Gyourdonain com
4 Spins yand parameter and disk Note:
 If you are two stars on a set of the prompted with another perfection step
 Accept the terms of service with infeating policy.
 You can drylen als it our terms by fielding them.
 Your account will now that synchroit
+ At this point, you can apare appe Rive Genall, Calendar, or Drive and see your date an your phone

COMMITTEE COORDINATORS

CULTURAL COORDINATOR Ms. Amala S Nambiar amala2720@acharya.ac.in EXAMINATION COORDINATOR Mrs. Nice Mathew nicemathew@acharya.ac.in

ACADEMIC COORDINATOR Ms. Suruchi V Rao suruchi2373@acharya.ac.in

CHIEF PROCTOR Mrs. Nice Mathew nicemathew@acharya.ac.in

SPORTS COORDINATOR Mr. Girish Gowda T L girishgowda@acharya.ac.in LIBRARY & INFORMATION CENTER Mr. Madhusoodhana K C madhu2631@acharya.ac.in

NON-TEACHING STAFF

Office admin-Mr. Manjunath H S & Mr. Sudarshan H G -admin.aip@acharya.ac.in

ACHARYA HALL OF RESIDENCE

Hostel Fees AY' 24







	Sharing Basis		ngs in er Annum	Inclusions		
		CAT A	CAT B			
DOMESTIC	Quadruple	Rs.95,000	Rs.85,000			
	Triple	Rs.1,35,000	Rs.1,25,000	Food , Complimentary Laundry, Attached Bath, House-keeping,Curtains, Study Table & Chair		
	Twin	Rs.2,2	5,000			
	Single	Rs.3,0	10,000			

	Sharing Basis	Costings in USD		Inclusions	
	Triala	CAT A	CAT B		
INTERNATIONAL	Triple	1900	1850	Food , Complimentary	
		Costings in USD		Laundry, Attached Bath, House-keeping,Curtains, Study Table & Chair	
	Single	3800			
	Twin	23	50		
	Twin with Kitchenette (refridgerator, Induction stove, Microvave, Water purifier	INR 1,90,000		Attached Bath, House-keeping, Curtains, Study Table & Chair	

SEPARATE HOSTELS FOR BOYS & GIRLS

24x7 Equipped with Wi-Fi, Housekeeping, Maintenance & Security

PRE BOOKING PROCESS

• Contact at +91 76187 75959 or email hostelmanager@acharya.ac.in to submit your request

MORE INFO

Ms. Manju Verma Ph no: +91 76187 35959

Mr. Mahesh Ph no: +91 76187 45959

MEDICAL FACILITIES NEAR THE CAMPUS

1. ACHARYA PHYSIOTHERAPY CLINIC & ACHARYA OPTOMETRY CLINIC

Address: On campus

2. N R R HOSPITAL Jalahalli West, Bengaluru Phone: 080 2837 4116

Click to locate

3. SAPTHAGIRI HOSPITAL

Chikkabanavara, Bengaluru Phone: 080 2839 3392

Click to locate

4. PRAKRIYA HOSPITALS Nagasandra, Bengaluru Phone:+91 95137 33334

Click to locate

5. PEOPLE TREE HOSPITALS Yeswanthpur, Bengaluru Phone: +91 99000 91881

Click to locate

AIRPORT PICKUP FOR INTERNATIONAL STUDENTS

Airport pickup is available for first-time students. To use this service, email the following details to international@acharya.ac.in at least one week before departure:

Name Country of Origin Course Joined Date of Arrival at Bangalore Airport Flight Name and Number ETA in Bangalore

Include a copy of your itinerary. Our representative will be at the airport with an Acharya placard. For assistance, contact +91 97317 79233.

Note: Requests must be received at least one week before departure. Students should arrive two days before classes commencement.



HOW TO REACH ACHARYA?

FOR ACHARYA LOCATION

– By Air

Kempegowda International Airport, Bengaluru

- About 35 kms
- Cab Service Yes
- Bus Service Alight at Mekhri Circle, Board 253C/ 250J/250w & alight at Chikbanavara Terminal, Board 250Za to Acharya Campus.

– By Rail

Yeshwantpur Junction About 10 kms

- Cab Service Yes
- Bus Service Yes
- Metro Service Board from Yeswanthpur & alight at Nagasandra Metro Station

Cantonment Station About 18 kms

- Cab Service Yes
- Bus Service Board 253C / 250J / 250W & alight at Chikbanavara Terminal Board 250Za to Campus.

KSR Bengaluru City Station About 20 kms

- Cab Service Yes
- Bus Service Platform No. 23. To Campus: 250Za / 250Y / 250Z
- Metro Service Board from Majestic & alight at Nagasandra Metro Station

– By Bus

City Bus Stand (Majestic)

- Cab Service Yes
- Bus Service Platform No. 23. To Campus: 250Za / 250Y / 250Z
- Metro Service Board from Majestic & alight at Nagasandra Metro Station

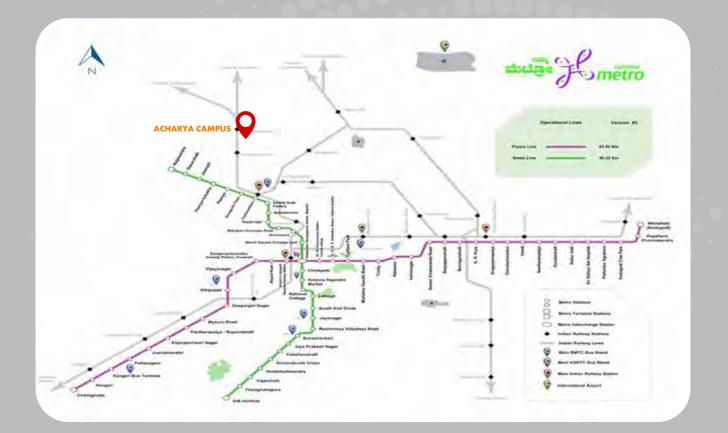
Kalasipalayam (Pvt. Bus Stand)

- Cab Service Yes
- Bus Service Yes
- Metro Service Board from KR Market & alight at Nagasandra Metro Station

Metro Stations Near by

- Nagasandra
- Dasarahalli

Bangalore city is well-connected by metro rail. Refer to the route map below



Bengalmu

ABOUT BENGALURU

Bengaluru, the capital of Karnataka, is a bustling IT hub known as the Silicon Valley of India, located on the Deccan Plateau. The city's name, derived from "Bengalooru" in Kannada, means "the town of boiled beans," given by King Veera Bhalla II of the Hoysala dynasty in 1120. Kempe Gowda laid the city's foundation. Kannada is the local language, and Kannada Rajyotsava, marking Karnataka's formation on November 1, 1956, is a widely celebrated public holiday.

Bengaluru beautifully balances its rich heritage with modernity, featuring gardens, Tipu Sultan's summer palace, and a vibrant pub culture. The city is well-connected with domestic and international airports

CLIMATE

Situated at 920m (3021 ft) above sea level, Bengaluru enjoys a moderate, pleasant climate year-round. Summer temperatures peak at 34°C and winter lows reach 15°C. The city benefits from both southwest and northeast monsoons.



LANDMARK PLACES TO SEE IN BENGALURU

Bangalore Palace

Resembling England's Windsor Castle, this majestic palace is a scenic tourist hotspot set amidst lush greenery.

Lal Bagh

Spread over 240 acres, this famous botanical garden was built in the 18th century by Hyder Ali and Tipu Sultan. It houses rare flora and fauna, a lake, and a glasshouse.

Vidhan Soudha

An imposing 46-meter-tall building with Dravidian architecture, comprising 300 rooms and 22 government departments. It is one of the largest legislative buildings in India.

Attara Kacheri (High Court)

This elegant two-story building, meaning "eighteen offices," faces Vidhan Soudha. Nearby attractions include Cubbon Park, Vishveshwaraya Museum of Science and Technology, and Venkatappa Art Gallery.

Cubbon Park

Covering 300 acres, this park showcases over 6,000 species of trees and plants, famous statues, and well-planned avenues. It's a haven for nature lovers and those interested in the park's landscaping and architecture.

Bannerghatta National Park

Located in the valley of Champakadhama hills, this park is a natural zoological reserve that includes a zoo, safari, butterfly park, and rescue center. It promotes wildlife conservation and responsible tourism, providing animals with a harmonious natural habitat.



St. Mark's Cathedral

Founded in 1808 and consecrated in 1816, St. Mark's Cathedral on M.G. Road features colonial architecture with a beautiful dome, Roman arches, delicate woodwork, carvings, and stained glass. Modeled after St. Paul's Cathedral, it is a historic gem.

Bull Temple

Dodda Basavana Gudi, devoted to Nandi Bull, was built in the 16th century in Dravidian style. It houses one of the largest Nandi idols, standing 15 feet tall and 20 feet long. The temple was built to appease a bull that destroyed crops, leading to the annual Groundnut Fair (Kadalekai Parase).

Dodda Ganesha Temple

Located next to Bull Temple, this temple features an 18-foot tall and 16-foot wide Ganesha idol. Known for its "Benne Alankara," where the idol is coated with over 100 kg of butter, it attracts many devotees from across Bengaluru.

ISKCON Sri Radha Krishnachandra Temple

Located in Bengaluru, this temple houses idols of Radha and Krishna and is one of the largest ISKCON temples worldwide. Inaugurated in 1997, it promotes Vedic culture and spiritual learning, attracting visitors globally for a peaceful experience.

Jawaharlal Nehru Planetarium

The Jawaharlal Nehru Planetarium, managed by the Bengaluru Association for Science Education (BASE), features a 15-meter dome with a seating capacity of 210. It offers a unique experience with 200 projectors simulating the night sky. The centre focuses on quality science education and nurturing creative talents for research and teaching careers.

National Gallery of Modern Art

Housed in the grand Manikyavelu Mansion on Palace Road, the National Gallery of Modern Art showcases 150 years of Indian art, starting from 1857. This modern museum features a refurbished auditorium, open-air theatre, library, cafeteria, museum shop, and art storage, making it a cultural treasure in Bengaluru.



Bengaluru, the capital of Karnataka, is a vibrant IT hub known as the Silicon Valley of India, located on the Deccan Plateau. Kannada is the local language, with Hindi and English commonly spoken. Useful Kannada words are enlisted below.

KANNADA GUIDE			
What do I want to say?	How do I say it in Kannada?		
1	Naanu		
Не	Avanu		
She	Avalu		
lt	Adu		
This	ldu		
That	Adu		
My name is Divya	Nanna Hesaru Divya		
Hello	Namaskaara		
Thank you	Dhanyavaadagalu		
Thank you very much	Thumba Dhanyavaadagalu		
Goodbye	Hogi Baruthene		
How are you?	Neevu Hegidheera?		
Very well, thank you	Chennagidhene, Dhanyavaadagalu		
Welcome	Susvaagatha		
I love Bengaluru	Naanu Bengalurannu Preethisuthene		
Bengaluru is beautiful	Bengaluru Sundaravaagidhe		
Good morning	Shubhodaya		
Good night	Shubharaatri		
What is your name?	Nimma Hesarenu?		
How do I go there?	Allige Naanu Hege Hoguvudu?		
How much is this?	Idhu Yeshtu?		

IMMEDIATE ASSISTANCE CONTACT

ADMISSION HELP DESK

Domestic:+91 74066 44449 admissions@acharya.ac.in International:+91 97317 79233 international@acharya.ac.in Extension Number: 2222

HOSTEL HELP DESK

+91 76187 75959 hostelmanager@acharya.ac.in

STUDENT AFFAIRS

+91 94498 90035 culturals@acharya.ac.in

TRANSPORT DEPARTMENT Extension Number: 1025

SPORTS +91 81510 53317

GYMNASIUM +9196062 01347

INCUBATION Extension Number: 1031 incubation@acharya.ac.in

COLLABORATION Extension Number: 2197 Email: collaborations@acharya.ac.in

IT HELP DESK Extension Number: 2115 / 2122 **TRAINING** Extension Number: 2410 training@acharya.ac.in

PLACEMENT Extension Number: 2239 / 2243 placements@acharya.ac.in

RESEARCH research@acharya.ac.in

CHIEF PROCTOR nicemathew@acharya.ac.in

ALUMNI ASSOCIATION Extension Number: 1002 alumni@acharya.ac.in

MEDICAL FACILITY Ms. Shahida Bano:+91 88250 49778

ERP HELPLINE NUMBER +91 63648 83311 (whatsapp only) erphelpdesk@acharya.ac.in

PHYSIOTHERAPY CLINIC OPTOMETRY CLINIC Extension Number: 2547

PSYCOLOGIST +91 81230 84790 studentcounsellor@acharya.ac.in





Acharya Dr. Sarvepalli Radhakrishnan Road, Soladevanahalli, Acharya P.O., Bengaluru - 560 107, India Call : +91 74066 44449 | Whatsapp: +91 97317 55966 | International: +91 97317 79233 E-mail: admissions@acharya.ac.in | info@acharya.ac.in | web: www.acharya.ac.in